

Place 2Be

# Place2Be (A company limited by guarantee)

TRUSTEES' REPORT AND FINANCIAL STATEMENTS FOR THE YEAR ENDED 31 MARCH 2021

Registered number: 02876150 Charity numbers: 1040756 & SC038649

# PLACE2BE

(A company limited by guarantee)

## TRUSTEES' REPORT AND FINANCIAL STATEMENTS

FOR THE YEAR ENDED 31 MARCH 2021

## CONTENTS

	Page
Reference and administrative details of the charity, its Trustees and advisers	1
Trustees' report	2
Independent auditor's report on the financial statements	21
Consolidated statement of financial activities	25
Consolidated balance sheet	26
Charity balance sheet	27
Consolidated statement of cash flows	28
Notes to the financial statements	29

## REFERENCE AND ADMINISTRATIVE DETAILS OF THE CHARITY, ITS TRUSTEES AND ADVISERS FOR THE YEAR ENDED 31 MARCH 2021

## Patron

Her Royal Highness The Duchess of Cambridge

#### President Dame Benita Refson DBE

## Trustees

Mr Simon Mackenzie Smith, Chair Mr William Russell, Deputy Chair Mr Aamir Ahmad (appointed 22 July 2020) Mr Sandy Begbie Ms Anuja Dhir (appointed 30 September 2020) The Rt Hon Stephen Dorrell Ms Elizabeth Greetham Ms Sian Hill Ms Elpha LeCointe Mr Adrian Levy Sir Charlie Mayfield Mr John Murphy (appointed 23 April 2020) Ms Margaret Murphy **Professor Stephen Scott** The Countess St Aldwyn Dr Joseph Spence (resigned 30 September 2020)

# **Company registered number** 02876150

**Charity registered numbers** 1040756 and SC038649

Principal and registered office 175 St. John Street, London, EC1V 4LW

Independent auditor Crowe U.K. LLP, 55 Ludgate Hill, London EC4M 7J

Bankers Lloyds Bank plc, London, W1C 2BU

Solicitors Clifford Chance, 10 Upper Bank Street, London, E14 5JJ

**Company Secretary** Mr Nicholas Herod

## TRUSTEES' REPORT FOR THE YEAR ENDED 31 MARCH 2021

## Foreword by Chair and CEO

## Resilience and leadership in times of challenge

At Place2Be we believe that no child should have to face mental health problems alone. One of the key components of our whole-school approach to mental health is to equip children and young people with the skills to cope with life's challenges, to engage in their learning and school life and to realise their full potential. This has perhaps never been more important than over the past 12 months, a period in which our core values of compassion, integrity, perseverance and creativity have shaped how we approach our work and culture as an organisation.

We are immensely proud of how our team at Place2Be has stepped up to the challenge of the last year and not only continued to provide support for our school communities, but also stretched further, adapted and developed and reached out to support and assist many more school leaders, staff and parents through our training and resources. We learned a great deal early in 2020, during the first wave of Covid-19, when we adapted and reconfigured our traditional face-to-face model to a more 'blended approach'. So, as the various local lockdowns progressed across Scotland, Wales and England, the dedication of our frontline staff, combined with our professional business support functions, enabled us to continue to be there for children, young people, families and our schools. The timely restructure of our clinical and operational teams also meant that we were set up to respond quickly and effectively to schools' needs and, in a position to progress with the expansion of our work. In the past financial year we have been privileged to provide support and be there for 247,420 children through a mix of face-to-face sessions with students who continued to attend school, and online or phone sessions for those in lockdown or quarantine. Our strong partnerships with school communities across the UK have been vital during these difficult times.

## Significant scale-up of our support for school leaders and school staff

In the past year, we have especially made great strides forward in building awareness skills, knowledge and the confidence of staff in schools to respond to the emotional and behavioural needs and challenges of their pupils. We launched our online Mental Health Champions Foundation Programme, and thanks to generous funding from Morgan Stanley, the Wimbledon Foundation, the Law Family Charitable Foundation and Baillie Gifford, we have engaged with over 50,000 staff across 42% of schools in the UK, reaching every county in England, Wales, Scotland and Northern Ireland. We also delivered our Place2Think mental health consultations to over 850 school staff. The take-up and response to these services demonstrates the very real demand for practical, accessible training to help school teams to better understand - and respond to - children's emotional needs. The outcomes also demonstrate the potential of effective online and blended programmes.

## **Evidence-based practice**

We have continued to draw on the insights produced by our research and evaluation team from the data and evidence gathered from our front-line work to inform ongoing service development. During this period, we have reviewed and refined our clinical support for parents, to ensure we are delivering the most effective service, with our focus always on the child in need. The pandemic put greater pressure on parents and carers, who reported the highest ever level of behavioural, emotional and attentional difficulties among school-aged children, when Covid-19 restrictions were at their height\*. As well as implementing some structural changes, working with partners such as King's College London and SLAM we researched and began to trial digital services that will enable us to reach even more parents, carers and families who may be struggling to support their child's mental health.

## Stakeholder engagement and removing stigma

We have also increased Place2Be's standing as an expert in the field of children's mental health, based on 27 years' experience of working in schools across the UK. Over the past 12 months, we have stepped up our public affairs work, through contributions and dialogue with key stakeholders and policy makers, including Ministers and Select Committees, the NHS Confederation and the publication of our clinical evidence which underpins our whole-school approach to mental health. Our Children's Mental Health Week in February 2021 coincided with another national lockdown, but with its theme of *Express Yourself*, the Week offered a welcome opportunity for positive engagement and activities in schools and homes to support mental health. It also provided a platform for considered debate and reflection on the role of self-expression in providing a vital emotional outlet at a time when many were struggling to cope. With an unprecedented demand for our school resources, support from our Royal Patron, widespread media coverage, mentions in the House of Commons and

the Scottish Parliament and the first engagement with our new ambassador, Lemn Sissay, the week was our most successful to date. This combined activity has helped to increase understanding, inform policy and position children and young people's mental health firmly on the public agenda.

## Equality, Diversity and Inclusion

Diversity remains an on-going area of focus. In autumn 2020 we published our Equality, Diversity & Inclusion action plan, updated this summer, to ensure we are fully transparent in delivery against our commitments. Like many organisations, we are on a journey to make Place2Be more representative of the communities we support, and we have made good progress in the past year. This includes our 28 bursaries supported by The Wolfson Foundation, awarded to students on low incomes to support their professional training with Place2Be; giving a greater voice to colleagues and peers from diverse communities through the publication of blogs and personal experiences; and Place2Be's continuing lead role as chair and host of the sector-wide Diversity and Inclusion Coalition, which held a workshop in February to address the need for a more inclusive clinical curriculum in the training of counsellors and mental health professionals.

In May, we said farewell to Director of Learning and Practice Patrick Johnston, who took up a new role with digital service provider Kooth plc, and also to our People Director Jan McCarthy, who retired. We thank them both for their dedication and support over the past few years. We were delighted to welcome our new Director of People and Culture Wande Showunmi, who is already making strides in moving forward this agenda. The increased diversity within our Trustees and Executive team brings a broader perspective and lived experience to the benefit of all in the Place2Be community.

## Conclusion

The pressure on all those delivering frontline services during the pandemic has been immense. We are hugely proud of the perseverance, integrity and dedication of Place2Be's staff throughout an incredibly challenging year. We also continue to be immensely grateful to the donors and funders who were there for us and whose generosity enables us to support even more children and communities in need. And we are also very fortunate to benefit from the expertise and wisdom of our advisors and Trustees who have helped to steer us through the past 12 months.

As we embark on a new academic year, we're looking forward to pressing on with the expansion of our frontline services to reach more children and families through direct work and partnership with school communities around the UK as well as through our Senior Mental Health Leads programme, now successfully quality-assured through a Department for Education assessment. We will continue to listen to our school communities and to engage with our staff and our supporters to ensure that our services bring real impact and benefit to the mental wellbeing of the children and young people who remain at the

Dimon Mackeypic

Simon Mackenzie Smith, Chair of Trustees.

athenje ko

Catherine Roche, CEO.

\*References: CO-SPACE, (2021)

# Section 1: Objectives and activities

## Our status and mission

Place2Be is a company limited by guarantee and a charity registered in England & Wales and in Scotland.

Our mission is to enhance the wellbeing and prospects of children and their families by providing access to therapeutic and emotional support in schools, using a proven model backed up by research and training.

Our objectives, as set out in our memorandum and articles of association, are the advancement of education and the preservation and protection of health amongst young persons and adults, without prejudice to the generality of the forgoing, by:

- enabling therapeutic and emotional support to be provided to children in schools based on a practical model backed by research;
- providing emotional support to children and adults including teachers and parents;
- providing training in the principles, practices and methods of providing emotional support to children and adults and in other allied or ancillary subjects; and
- providing services to facilitate the placing of persons trained in the provision of emotional support to children and adults.

Evidence of how we are delivering our objectives can be found in Section 2.

# Our vision, aims and strategy

- Place2Be is the UK's leading provider of school-based children's mental health services
- We provide emotional and therapeutic support in schools, as well as expert training, to improve the emotional wellbeing of children, young people, parents and teachers
- We call this a whole school approach to mental health and wellbeing.

## Our work focuses on four areas:

- Supporting children and young people's mental health through therapeutic work in schools
- Building awareness, skills and knowledge of mental health within school communities, to equip school leaders, teachers and staff to address and prioritise wellbeing
- Building an expert workforce in the field of children and young people's mental health
- Innovating, gathering evidence and communicating the impact of our work on school communities across the UK; as well as society as a whole.

## Why this matters:

- One in six children and young people have a diagnosable mental health problem. *Source: NHS Digital (2020)*
- Half of lifetime mental illness starts by the age of 14. Source: Kessler R and Wang P (2007)
- 80 per cent of surveyed children with pre-existing mental health problems said the pandemic had made their mental health worse. *Source: NSPCC. How safe are our children? 2020*
- NHS England estimates that poor mental health costs the economy, NHS and society £105 billion a year in England. *Source: NSPCC. How safe are our children? 2016.*

# Section 2: Strategic Report Section 2a: Achievements and performance against 2020/2021 commitments

# Our impact at a glance

Our work with schools	Building skills and raising awareness
In FY20/21: Direct in-school delivery: We worked with 492 schools in total reaching 247,420 children and young people [vs 700 schools in 2019/20, reaching 380,691 children and young people] In the academic year 20/21:	<ul> <li>Building skills and raising awareness</li> <li>In FY20/21:</li> <li>53,603 school staff undertook our new Mental Health Champions (MHC) Foundation programme. 97% of those who completed the course would recommended it and 73% learned something that resulted in a change in their action, behaviour or attitude in the workplace (vs 413 class teachers, both online and face to face who completed our Class Teacher programme in 2019/20)</li> </ul>
<ul> <li>5,875 [vs 4,795 previous year] pupils accessed Place2Be's one to-one weekly support</li> <li>27,995 [vs 30,661 previous year] pupils booked their own Place2Talk appointment</li> <li>Of pupils who have taken part in Place2Be counselling between April 2020 and October 2021 (last data available):</li> <li>70% caused fewer problems for their teacher or class</li> <li>81% found it easier to have friends</li> <li>81% of those with severe difficulties showed an improvement in wellbeing</li> </ul>	<ul> <li>822 people signed up to join our reflective supervision groups, Place2Think.</li> <li>225,341 total downloads [vs 82,000 the previous year] of Place2Be's Children's Mental Health Week resources, between 1 November 2020 - 7 February 2021 (end of the week).</li> <li>432,000 downloads in total of Place2Be resources for schools, parents and carers. The increase reflects the demand for trusted, practical mental health advice and activities during the pandemic.</li> <li>Children's Mental Health Week was highly commended in the PR industry's Purpose Awards 2021</li> </ul>
Building a child mental health workforce	Innovating and communicating our impact
In FY20/21: 99 people on qualifying courses (Level 2 through to PGDip) [vs 418 people previous year] 162 people attended a 'Taster Day' [vs 1,039 previous year]	Peer review papers published to disseminate learnings and share best practice, between April 2020 and July 2021: <i>Counselling and Psychotherapy Research</i> . What issues bring primary school children to counselling? A service evaluation of presenting issues across 291 schools working with Place2Be. (July 2020)
<ul> <li>There was a reduction in face to face training, due to Covid-19 restrictions.</li> <li>765 Counsellors on Placement (CoPs) trained with Place2Be for more than 2 months.</li> <li>685 individual CoPs attended a workshop, and 550 of these attended more than one workshop during this time</li> </ul>	<ul> <li>Child and Adolescent Mental Health. Teachers concerns about pupil's mental health in a cross-sectional survey of a population sample of British school children. (October 2020)</li> <li>Lancet Child and Adolescent Health; Journal of Child Psychiatry and Psychology; European Child and Adolescent Psychiatry. The long-term effects of school-based counselling in UK Primary Schools. (May</li> </ul>
We ran <b>115</b> workshops, each a day-long course. We awarded <b>28</b> bursaries,funded by The Wolfson Foundation, to students on low incomes to support their professional training with Place2Be <b>754</b> unique users accessed Place2Be's learning hub, which provides a	<ul> <li><u>2021</u>)</li> <li>Publication of Place2Be's 25 years' learning from practice and evaluation (May 2021)</li> <li>Online growth <ul> <li>129,286 users visitors to Place2Be website between January and March [vs 88,695 previous year - 46% increase]</li> </ul> </li> </ul>

#### Overview of delivery against our business strategy in 2020/21

Between April 2020 and March 2021, the pandemic caused huge disruption and great anxiety among school communities across the UK. As the various nations and regions moved in and out of lockdown we were able to respond to this period of unprecedented change and demand for our support and professional advice. We continued to support schools through the pandemic by reconfiguring our services in response to the changing needs of our partner school communities and the broader audience of parents and carers. Our clinicians and expert staff continued to support young people, responding to their individual needs with a blended offer, combining face to face and group work with online and telephone support as required during the various waves of the pandemic. In the financial year 2020/21 we supported 247,420 children and young people, holding a total of 33,870 sessions. We also continued to promote universal digital services ThinkNinja and Kooth, as well as the free crisis textline Shout, all of which are available outside of school hours, to ensure children knew there was support at hand at all times.

The majority of Place2Be's business support staff continued to work remotely wherever possible, with a gradual return to the office, and the resumption of in-person training once the vaccination programme was rolled out from spring 2021.

Despite Covid-19, we continued to focus on the priority areas outlined in **our business strategy**:

**Building confidence, skills and knowledge in schools, to promote a better understanding of mental health:** We listened to school leaders and class teachers and responded to their increasing needs. Over the past year we boosted our support for school staff to increase their knowledge and understanding how to spot and respond to the emotional and behavioural challenges of pupils. We adapted our initial online programme for teacher training and user-tested it with partner schools, before rolling it out as a UK-wide Mental Health Champions Foundation Programme in autumn 2020. We were delighted to be able to offer this support free of charge thanks to generous funding from Morgan Stanley, the Wimbledon Foundation, the Law Family Charitable Foundation and Baillie Gifford. Through this programme we have engaged with over 50,000 staff across 42% of schools in the UK and reaching every county in England, Wales and Scotland and Northern Ireland by May 2021. The levels of activity, completions and contributions to the programme have been consistently above industry averages: over 1.7 million views of the learning resources and 48% of users have completed the course (vs. 13% industry benchmark). We also delivered our Place2Think mental health consultations to over 850 school staff. The take-up and response to these services demonstrates the very real demand for practical, accessible training to help school teams to better understand - and respond to - children's emotional needs.

We also created a wider range of resources for both parents and schools, including Back to School activities around the theme of hope and connectedness, to support communities in their recovery after a period of anxiety and trauma for many young people.

**Providing high quality mental health services in schools:** Our strong partnerships with school communities across the UK have been vital during these difficult times. The latest NHS Digital data published in 2020, shows that one in six children and young people now have a diagnosable mental health problem our frontline staff and 85% of young people we support in secondary schools have been negatively affected by the pandemic. During periods of lockdown, when many schools were closed to the majority of pupils, we adapted the ways we provide support. Our teams rapidly moved to a phone-based service to continue providing support to students, families and school staff. In total, we reached 247,420 during this period. Our new clinical and regional management structure allowed us time to focus more on how to shape our service more effectively in the light of our outcomes data. We have increased the range of targeted and universal offers to include digital as well as face to face interventions and have increased our focus on parenting particularly to support children with behavioural challenges. The new clinical delivery model highlights the central role of a rigorous assessment and formulation process to ensure the right intervention for each child or young person. It also emphasises the value of existing resources in the school and family systems which can be shaped to better support the child or young person's mental health.

Over the past year we worked with a range of clinical partners to build the skills of our clinical teams and to develop our new interventions. During the first waves of lockdown, we ran a trial of an online parenting course, *Parenting Fast and Slow*, developed with <u>Parenting Matters</u>, led by Professor Stephen Scott of King's College London. This was offered to parents in our partner schools between June and December 2020. We have taken the learnings from this trial to inform our understanding of how our staff, schools and parents engage with online resources and how we might overcome any barriers. This experience informed the development of our own <u>Parenting Smart</u> site, to be rolled out across the UK in the academic year ahead following a soft launch and user testing in our Place2Be schools. This has also helped inform the Place2Be parenting course currently in development in collaboration with Matt Woolgar from South London and Maudsley NHS Trust (SLaM), launching in early 2022. We have also appointed and trained (again in collaboration with SLAM/Kings College) one Family Practitioner for every area who will be offering 'PIPT', an individual face to face parenting training intervention for parents and children together. The Family Practitioners will also be facilitating cohorts of parents taking part in our online parenting course.

In line with our business plan and operational capacity introduced in the 2020 restructure, we continued to reach out to schools, with the aim to expand our in-school services in line with local needs. This has led to the creation of a new Place2Be region, covering the Midlands and Wales. The creation of this fifth region will enable us to devote greater attention to the specific needs of schools in Wales and the Midlands, while also enabling the team in Scotland to focus on delivery and growth within their nation.

## Building the child mental health workforce:

This area of our work was the most disrupted due to lockdowns and our inability to run face to face training. However, in the same way as our school-based services pivoted to be delivered 'virtually', we were able to continue to deliver many courses and webinars online.

As part of our commitment to broaden the workforce, we were proud to launch our bursary scheme and award 28 bursaries, generously supported by The Wolfson Foundation, to students on low incomes to support their professional training with Place2Be. Place2Be has continued to chair and host the mental health sector-wide Diversity and Inclusion Coalition focused on training providers. In February, we held a workshop in a bid to address the need for a more equal and inclusive clinical curriculum. We also continued to build on our contacts with alumni through our regular newsletter, which is now sent to over 1,000 clinicians who trained with Place2Be to inform them of developments in the sector and to signpost to resources and career opportunities.

Raising awareness of children and young people's mental health: Over the past year we have boosted our Policy and Public Affairs activity considerably. Using evidence and experience from our work in schools, we have continued to advocate for the provision of children and young people's mental health support. The appointment of our first policy and public affairs manager in autumn 2020 has enabled Place2Be to play a more prominent sector role to ensure the topic of mental health and the importance of early intervention remains high on the national agenda. Key activity during this period includes: providing oral evidence, as well as giving a voice to students from secondary school partner Ark Elvin Academy at a roundtable session with the Education Select Committee; submitting written evidence to the Health and Social Care Select Committee Inquiry into children's mental health; participating in the Department for Education's Mental Health in Education Action Group; and giving evidence to the Lords Select Committee on Public Health on the role of public services in addressing child vulnerability. For Children's Mental Health Week, now in its seventh year, we chose the theme of 'Express Yourself' which was particularly pertinent, landing as it did during the third national lockdown. This national 'week' provided a platform for debate and reflection on the role of self-expression in providing a vital emotional outlet at a challenging time. We saw an unprecedented demand for our school and parent resources, and the range of activities across the week generated widespread national media coverage, mentions in the House of Commons and the Scottish Parliament, support from our Royal Patron, and the first engagement with our new ambassador, Lemn Sissay. Against all measurements, this year's 'Week' was our most successful to date.

**Delivery against Commitment to Diversity:** During the year, we have put even greater focus on ensuring that everything we do is fully inclusive. We listened to the strength of feeling generated by the harsh realities of events across the world and at home – and responded to the need for greater inclusivity and equality across society, and within our own workplace and sector. Like many organisations, we grappled with the challenges of approaching such areas of sensitivity by opening up more channels and opportunities for debate and discussion around areas for change and growth. From this, we defined and agreed the five areas within our diversity and inclusion action plan, which we communicated to staff and published on <u>our website</u>, to demonstrate our genuine commitment and to holding ourselves to account. Beyond our own organisation, Place2Be also continued to lead the therapy sector's Diversity and Inclusion Coalition with its initial focus on addressing gender and ethnic disparity in the therapeutic sector (see above).

**Investment in technology**: Investment continued in 2020/21 to ensure we have robust and efficient infrastructure and tools to support our teams and service users. Our IT support team performed well in ensuring that all staff were supplied with the right technical equipment to enable them to continue to work remotely and securely. In addition we continued to ensure our systems are better integrated and aligned to our business needs. We established, and are incredibly grateful to the members of, our Technology Advisory Group, chaired by our Trustee Aamir Ahmad. We have also benefited hugely from the pro bono expertise of the Bank of America in helping to shape our IT infrastructure change programme, which we are implementing in phases over the next three to five years. The IT strategy is underpinned by our data charter, to ensure all staff engage with the need to carefully manage the information we're saving in our shared systems. In addition, the launch of our new recruitment system has enabled us to be more fully inclusive in our processes to attract and retain high-calibre professionals, from a more diverse range of backgrounds.

**Staff Wellbeing:** Place2Be is committed to promoting positive mental wellbeing at work. We actively seek to foster a culture of care for employees to feel positive, resilient and productive at work. This has been so important in the past year, for both our frontline and t staff. We created a dedicated wellbeing section on our intranet and boosted our programme of staff wellbeing activities across the year, with regular check-in sessions, many informal, to ensure staff had an opportunity to voice concerns and had a space for reflection and keeping in touch with colleagues during lockdown. We also actively promoted our Employee Assistance Programme (a free and confidential support service) throughout the year.

# 2021/22 Forward plan

In the financial year 2021/2022 we will continue to focus on the four priority areas outlined in our business strategy. This will be a period of net investment in our capabilities and we anticipate a controlled net drawdown of over £2.0m in the year. Specific key activity for the year ahead includes:

- The expansion of services to reach more children, young people and communities. We aim to work with 459 partner schools by March 2022 and our ambition is to support 10% of UK schools by March 2025. We are continuing to build capacity to allow us to focus on development into more school communities, with particular focus on Wales, the Midlands and the North of England. In response to Covid-19 we reconfigured our services and we will continue to support our partner school communities, responding to their individual needs with a blended offer, combining face to face and group work with online support as required.
- Delivery of Mental Health leads work Place2Be has been granted approved provider status by Department for Education and will begin activity from autumn 2021.
- Implementing and further embedding our revised clinical delivery model we will continue to focus on the assessment and formulation of our school-based services, getting the right intervention to each child:
  - Journey of Hope group work, and for our work in secondary schools, working in partnership with the Anna Freud National Centre for Children & Families,
  - o Introduce a new focused intervention for young people in secondary schools; and
  - a new approach to Parenting services with launch of new Family Practitioner role and national roll-out of our Parenting Smart site and Parenting Skills programme – in conjunction with King's College / SLAM.
- Strategic review of Place2Be's role in building the child mental health workforce in line with changing needs of the service users and workforce, post pandemic, leveraging digital / blended learning, diversity and inclusivity.
- We will expand the reach of our digital programme Mental Health Champions Foundation, building on the nearly 60,000 school staff from across the UK who have already engaged.
- Equality, Diversity and Inclusion we will continue to deliver to our stated EDI commitments and continuing to lead the therapy sector's Diversity and Inclusion Coalition with its focus on addressing gender and ethnic disparity in the therapeutic sector.
- Our investment in our own teams and systems will continue apace in 2021/22 to ensure we have robust and efficient infrastructure and tools to deliver to service users. Cyber security will remain a priority and we will continue to follow a five year IT strategy with security at its heart. Of particular focus will be our emphasis on integration of our existing systems and the quality of data within them.
- We will continue to advocate for the provision of children and young people's mental health support within communities. We will ensure the topic of mental health and the importance of early intervention remains high on the national agenda.

# Section 2b: Organisational purpose and public benefit

Place2Be's objectives and activities are in line with the Charity Commission's guidance on public benefit. The Trustees confirm that they have referred to the Charity Commission's general guidance on public benefit when reviewing Place2Be's objectives and activities.

Our services fall within the general charitable purpose of the advancement of health and education, specifically by providing mental health services in schools. Our immediate beneficiaries are the children and young people, as well as their families and school communities.

The Trustees meet annually to discuss strategy and to review the strategic plan in the light of the external environment. We review progress against the plan quarterly and the Board receive regular updates. In this way the purpose of the organisation is kept in focus and activities to increase the reach and impact are planned and monitored.

## Leadership

All members of the Board of Trustees are committed to Place2Be's aims and values and understand their role as Place2Be's strategic leaders. The strategic business of the charity is discussed at quarterly Board meetings. Most Trustees are also involved in sub-committee meetings which provide an opportunity to provide strategic leadership in more depth. In some cases, Trustees are involved in particular strategic actions, such as the Technology Advisory Group in light of the significant investment in this area and the establishment of a People and Culture Committee in light of increased focus on our people agenda as a growing, expanding organisation. The CEO directs Place2Be's activities, supported by the Executive team which meets weekly and formally on a monthly basis.

## Our staff and pay structures

During the year to March 2021 we had an average of 520 staff, an increase of 4 from last year. Place2Be is committed to paying staff a fair and appropriate salary, to ensure we can attract and retain people with the skills and abilities to deliver our objectives. Our approach is guided by the following principles:

- we provide a total reward package which recognises contribution to the achievement of our aims;
- our reward offering will be competitive in the marketplace from which we draw the people we need; and
- the reward decisions we make will be based on objective assessment of performance and of our organisational needs.

Remuneration policy is set by the People and Culture Committee, who have oversight of its implementation and application. Specific responsibilities include:

- monitoring sector pay levels and practices through participation in relevant surveys;
- reviewing and approving the annual salary budget;
- reviewing and approving individual pay recommendations for the Executive team; and
- reviewing gender and ethnicity pay gap metrics.

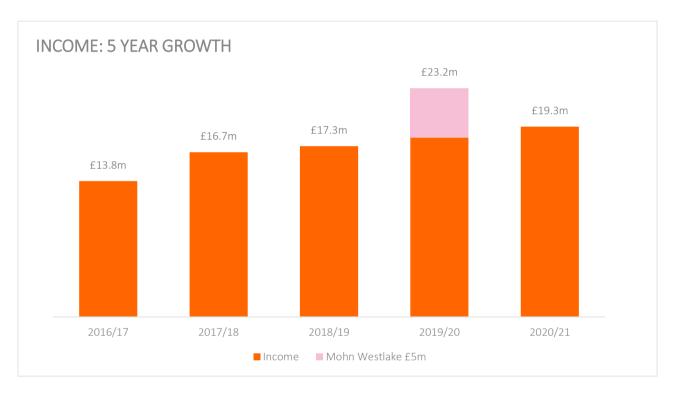
# Section 2c: Income, Expenditure and Balance Sheet

## **Summary of Performance**

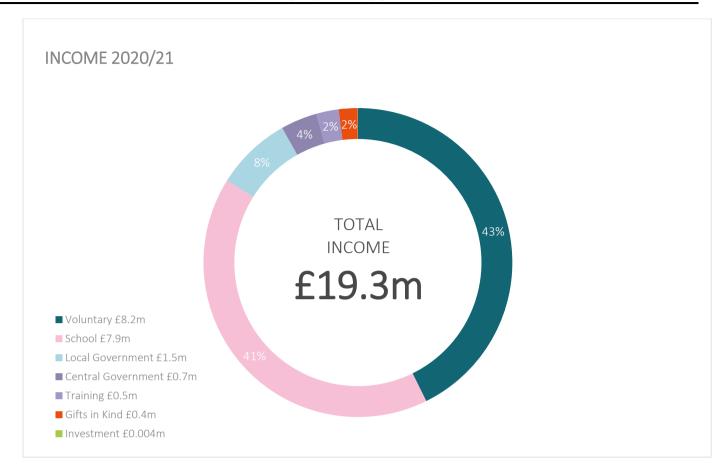
Income for the year amounted to £19.3m (2019/20: £23.2m), expenditure totalled £18.9m (2019/20: £18.4m) and a gain in the revaluation of Angel Gate of £110k (2019/20: loss of £279k) resulted in an overall net movement in funds of £450k, increasing the total funds balance to £15.8m.

## **Principal Sources of Funding**

Taking into consideration the generous one off £5m donation pledged by The Mohn Westlake Foundation in the prior year, the income growth trajectory steadily continued into 2020/21.



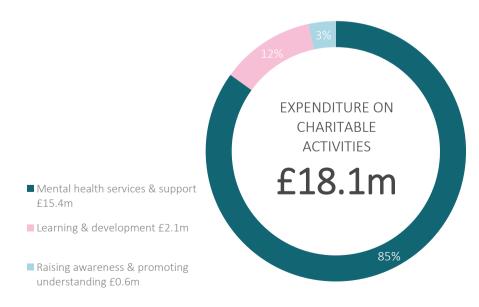
The greatest proportion of income was generated from Voluntary Income £8.8m (2019/20: £12.9m) which accounts for 46% (2019/20: 56%) of total funds. Income from Schools of £7.9m (2019/20: £7.6m) increased over the year, reflecting the increasing scope, and reach of our activities aided by technological developments. The delivery of our in-person training was heavily impacted by pandemic restrictions, resulting in lower levels of activity. An analysis of principal incoming resources is shown in notes 3 to 6 of the accounts and graphically below.



## **Expenditure on Charitable Activities**

Expenditure on Charitable Activities increased from prior year and totalled £18.1m (2019/20: £17.4m), driven mainly by a 5% increase in Mental Health Services spend, which accounts for 85% of our total costs.

# EXPENDITURE ON CHARITABLE ACTIVITIES 2020/21



## **Balance Sheet**

The main changes in the Balance Sheet compared to previous years are as follows:

£000s	2019/20	2020/21	Notes
Fixed assets	7,086	7,252	We have invested in IT equipment and development of the website and also saw a gain in the value of our investment property at Angel Gate.
Debtors	8,184	5,126	Debtors include the remaining £1.6m instalment of the £5m donation from the Mohn Westlake Foundation (£3.3m in the previous year).
Cash at bank and in hand	2,908	5,801	Cash balances have continued to improve due to good working capital management.
Creditors - Amounts falling due within one year	(2,229)	(1,820)	Decreased trade creditors resulting from software invoices received in advance in the previous year.
Creditors - Amounts falling due after more than one year	(646)	(606)	We have made scheduled payments on our loan relating to the original purchase of our investment property at Angel Gate
Net Assets	15,303	15,753	

## Reserves

Place2Be reserves, comprising restricted, designated, and unrestricted funds are described and summarised in note 18.

During the year there was a net increase of £450k in group charitable funds bringing the total value of funds to £15.8 million.

Restricted funds have decreased from £1.1 million to £0.9m and consequently this has improved our proportional mix of restricted to unrestricted funds.

Unrestricted Charitable Funds of £4.7m represent the reserves available to the charity as its core capital. The Trustees and specifically the Finance & Audit Committee monitor the level of Unrestricted Charitable Funds in the context of the level of Place2Be's business and risks, with a specific review once each year. At 31 March 2021, Unrestricted Charitable Funds are approximately comparable to three months' worth of operating costs, which Trustees view to be adequate.

Unrestricted designated reserves include the Development and Strategic Priorities Fund of £4.5m. The purpose of this fund is to assist growth of the organisation's future capability. Place2Be has drawn down £0.7m of this fund during the year in order to support the delivery of the business plan with investment into infrastructure, equipment and systems.

The Property Fund of approximately £5.5 million has marginally increased due to the revaluation of Angel Gate. This fund represents the amount of Place2Be's own funds that are invested in property assets.

# Section 2d: Key Risks and Uncertainties, with plans and strategies for managing those risks

The Trustees are responsible for ensuring that there is an effective system for the management of risk within Place2Be and have implemented a broad range of risk management processes. The Risk Committee meets quarterly to review current risks across all activities and departments.

## Our key risks are:

## Safeguarding

As we work with vulnerable children and families, safeguarding is of the greatest importance to Place2Be and remains our primary risk. We have a comprehensive framework of consents, controls, policies and reviews to manage the associated risks and act promptly and appropriately if concerns are raised.

All school-based staff and counsellors on placement are required to complete a safeguarding induction course before commencing their role. This course provides training in how to apply the safeguarding policy and procedure. Following this, the organisation has a requirement for annual refresher safeguarding training. Our partner schools are provided with an explanation of our safeguarding procedure before they begin working with us. To ensure policies are adhered to, safeguarding practice is reviewed via line manager supervision, internal audit processes and externally commissioned audits. In addition we update clinical training for staff and Counsellors on Placement based on real safeguarding cases, issues and risks identified in our practice and also national trends.

We keep the capacity of our Safeguarding team under review and expand in line with growth in school numbers and the complexity of casework.

The Risk Committee and the Board itself receive quarterly updates on all matters pertaining to safeguarding.Place2Be commissions an independent external safeguarding audit every two years.

## Financial

As with any charitable organisation, we need to manage and mitigate financial risks. Our financial model is based on a mix of income streams – schools, commissioners and voluntary income. In addition we continually review and refine our fundraising portfolio, and this has become even more critical as a result of Covid-19. We have adapted our income generating strategies accordingly, placing less emphasis on events. We are very aware of the ever increasing pressure on school budgets and work closely with partner schools to ensure that we provide them with affordable high-quality services. We continue to control our expenditure very carefully to ensure that we can make the maximum impact on the mental health of children and young people within the resources we have available. We have recently restructured the finance department to increase its capacity for control and business analysis.

## **Counsellors on Placement**

One area of primary risk is our reliance on Counsellors on Placement, as part of their training, to provide our one-to-one support. The risk is associated with sourcing, selecting, training and retaining sufficient Counsellors on Placement to deliver the

service. The quality of Place2Be's own training offer and supervision structure ensures that there is mutual benefit to both the Charity and the Counsellor on Placement. We build relationships with academic institutions that provide training in counselling to make sure that the opportunity we offer is made available to trainees in geographical areas where we have a need. We work closely with the British Association of Counselling and Psychotherapy (BACP) and the UK Council for Psychotherapy (UKCP) to make sure that our placement programmes and training are relevant and valued by the profession.

## **Competitive environment**

The need for our services continues to grow and when set against the backdrop of the rapidly changing world due to the global pandemic there remains the need for Place2Be to continually evolve. In addition there is an ever and rapidly changing landscape with providers of online services, private as well as public sector, now beginning to provide some services for young people's mental health. Place2Be must continue to build on the experience and evidence built up from service provision embedded in schools for over 25 years; continue to embrace technology; strong partnerships and relationship to commissioners and schools.

## Data security

Over the past two years there has been a marked rise in the number of hacking and ransomware attacks perpetrated by cyber criminals on institutions. Many educational and not for profit institutions have been targeted. Place2Be has put more resources into the area of cyber security by introducing measures such as multi-factor authentication and single sign-on for systems which hold sensitive data. A five year IT and data strategic plan is being implemented which will improve system interoperability and security but the risk of cyber-attacks will continue to remain high. Data security risk and practical measures are considered by the Risk Committee and the Technology Advisory Group convened by the Finance and Audit Committee.

# Section 3: Governance and management

Place2Be is governed in accordance with its Memorandum and Articles of Association by the Board of Trustees. The Memorandum and Articles of Association were last amended on 18 July 2007.

Since the Charity Governance Code was launched on 13 July 2017, Place2Be has utilised the Code as a tool to reflect upon its current governance structures and consider the ways in which the Charity and its Trustees currently apply the seven principles and recommended practice.

We know that we are best placed to fulfil our vision, mission and strategic goals with effective governance in place. The Board

has therefore established a solid foundation in governance in which all Trustees are clear about their roles and legal responsibilities, are committed to supporting the charity to deliver its objects most effectively for its beneficiaries' benefit and contribute to the Charity's continued improvement. We were pleased to be invited to participate in the roundtable hosted by the Charity Commission CEO and Board Members as part of their exercise to consult the sector 'We want to help ensure that the sector is resilient and able to play its part as the country recovers from the impact of the pandemic ... to support the Commission's work to ensure that charities have the tools that they need to succeed and to understand how charities can thrive in a changing world."

The Charity already applies the Code's measures. These include leading the development of a long term strategy and monitoring progress against that strategy, clear risk management processes and a scheme of delegation of authority which defines boundaries for the Executive's ability to conduct business.

We continue to consider the ways in which Place2Be can continue continuously improve the Charity's governance standards, increase our overall effectiveness as an organisation and comply fully with this new code.

## Integrity

Place2Be takes our responsibility to protect the privacy and safety of everyone we work with very seriously. Integrity is one of our core values and is applied to everything we do, from ensuring client data is kept safely, to having in depth and robust policies to protect staff and those we work with. We maintain a register of any conflicts of interests which may arise for Trustees and other Trustees then decide how to deal with these.

## **Board Effectiveness**

The Trustees select and appoint individuals to act as new Trustees, based upon a skills review which identifies the skills needed on the Board. New Trustees are then sought based on the results of the skills review. An initial term of four years is usual, with review and possible extension of a further four years, and thereafter at the Board's discretion. The Chair undertakes reviews with each Trustee annually. As the Charity is a company limited by guarantee with no share capital, Trustees have no personal interest in it. New Trustees undertake an induction programme including a school visit, meetings with the CEO and senior management, and attendance at events.

## Equality, Diversity and Inclusion

The organisation is committed to increasing the diversity of Trustees, employees, trainees and counsellors on placement. Place2Be continues to Chair the Diversity and Inclusion Coalition of industry bodies whose focus remains on working together to remove the barriers for people from ethnically diverse backgrounds and men joining the counselling and psychotherapy professions. Our internal diversity and inclusion staff steering group meets six weekly to ensure we listen to, and incorporate the views and lived experience of all colleagues across Place2Be.

We have a robust Equality, Diversity, and Inclusion plan which the executive directors are accountable for. This plan focuses on attaining continuous improvement in our practice, and mental health workforce, our staff, how we learn and how we engage and promote the work we do.

We performed our fourth gender pay gap report this year. This reported that the mean gender pay gap at Place2Be had increased from 12.6% to 14.3% between 05 April 2019 and 2020. Since the number of male employees is relatively low some small movements can have a large impact on the figures. In the year, the executive team contained two members of male staff as compared with only one at the date of the last report. Removing this impact would have resulted in a narrowing percentage gap over the two years. The gap for the median or 'middle' employee reduced from 6.3% to 6.2% over the time period which further indicates that it is movement at the extremities which is driving the changes in the mean pay gap.

We performed a review of ethnicity pay gap using metrics available to us from voluntary disclosure for our staff. There is currently no statutory or regulatory requirement to publish statistics although the government has previously stated a desire to introduce similar reporting requirements to those for gender. Our figures for 5 April 2021 indicate that the mean gap has reduced from 2.4% to 1.1% over the previous twelve months. The median gap is zero indicating that there is no gap for the

'middle' employee. We accept that these figures are dependent on our staff's willingness to disclose the information and in order to improve the reliability of the measure we have encouraged staff to respond even if they select 'choose not to say'. The percentage of staff for which we have no data reduced from 12% in April 2020 to just 7% in April 2021.

We are undertaking a number of measures to improve the ethnicity pay gap, including continuing to operate a competencybased approach to recruitment and promotion. We undertook a Pay and Benefits review during the autumn of 2019 which involved analysing all job descriptions and deriving pay points for each post and recommended pay band. The review also introduced a fair and transparent system for assessing newly created roles, using both internal and external benchmarking. In addition, our new Recruitment Applicant Tracking System anonymises gender, ethnicity and educational establishment. We have a specific recruitment budget targeted at inclusive recruitment and we have adopted other measures designed to reduce systematic hiring bias such as the "Rooney" Rule.

## **Openness and Accountability**

The Board and the Executive team recognise the importance of openness and transparency in communications with funders, donors, commissioners, schools and beneficiaries. Our annual accounts and report are published in full on our website, and we respond quickly and fully to any queries about our work whilst maintaining strict client confidentiality. We have a disclosure policy which supports members of staff to raise any concerns they may have.

## Decision making and control

The Board makes sure that its decision-making processes are informed, rigorous and timely and that effective delegation, control and risk assessment and management systems are set up and monitored.

Board papers are circulated in advance of meetings so that Trustees have the opportunity to consider matters on the agenda and where appropriate consult externally. The Board maintains an up-to-date Contractual & Financial Delegation and Sign Off Policy to ensure that Trustees retain control of the charity while enabling the Executive to deal with the day-to-day running of the charity in a timely way.

Board meetings are run in an open manner so that everyone can have their say, and Trustees with relevant skills are appointed to sub-committees where issues are addressed in more depth. The Board has sub committees with delegated authority for: Finance and Audit, Practice and Quality, Risk, People and Culture and Nominations. Responsibility for the scrutiny of salaries and other duties was transferred from the Remuneration Committee to the People and Culture Committee during the year. In addition, there is a Research Advisory Group, a Development Advisory Group for Scotland, a Technology Advisory Group and plans for a Parenting Advisory Group as a key area of practice development.

## Fundraising code of practice

We value our supporters and donors and put them at the centre of all our fundraising activity. We are registered with the Fundraising Regulator self-regulatory scheme, and as members we follow the Institute of Fundraising's Codes of Fundraising Practice and comply with the key principles embodied in the codes. and are committed to adhering to the Code of Fundraising Practice.

Fundraising activities are not outsourced to professional fundraisers or commercial participators. Place2Be's fundraising team adheres to Section 1.2 of the Code of Fundraising Practice and is committed to protecting vulnerable donors. We are not aware of any occasion when we have been in breach of the Fundraising Code of Practice.

## Place2Be's Commitment to the Environment

The Executive and Trustees have approved Place2Be's Green Charter, in which we committed to reducing the organisation's environmental impact by taking the following actions:

- Reduce office energy emissions by 10%.
- Reduce the volume of waste; and increase recycling in London office by 10%.
- Reduce CO2 emissions through travel by 10%.

Performance against these targets is now being monitored on a quarterly basis. However, due to Covid-19, and the closure of our offices for much of this period, our results will be skewed.

## **Investment policy**

Place2Be, through the Finance and Audit Committee, has adopted a prudent approach to the investment of surplus funds, investing primarily in a small number of secure cash interest bearing deposits. The need to spread risk is balanced against the practicalities of administering numerous accounts. The Trustees' investment policy considers social, environmental and ethical considerations. The Trustees consider the performance of its cash and investments was adequate during the year.

## Section 4: Going concern statement

The Trustees have reviewed the circumstances of Place2Be and of the group and consider that adequate resources are available to fund the activities of the group for the foreseeable future. Twelve-month rolling cashflow projections are included in management's regular financial reports to Trustees, and income and expenditure is monitored against budget.

The Trustees have given due consideration to the charity's ability to operate and to its financial sustainability including the potential impacts of Coronavirus. The Government's work from home guidelines issued in March 2020 necessitated a change in working patterns for all of our staff and in response to this the charity ensured that all staff could work remotely and adjusted its service delivery model to provide remote support where children and young people were based at home. Revised financial forecasts were prepared taking into account the potential implications of an extended period of lockdown on the charity's main income streams and modelling a number of different scenarios. These forecasts have been updated regularly and the Trustees are satisfied that there is sufficient resilience in the forecasts to demonstrate financial sustainability for the foreseeable future.

The Trustees are of the opinion that the charity and the group are a going concern and the accounts have been prepared on this basis.

# Section 5: Employee Involvement and Employment of the Disabled

Place2Be has established a Staff Consultative Forum so that employees can engage and contribute views on issues affecting the effective running of the organisation. This is currently in place for staff based at our head office and we have plans to expand this to our school-based staff. Staff provided input to the refresh of our business plan and to the management restructure which followed.

We have an Equality, Diversity and Inclusion Steering group, which meets every six weeks to discuss and champion our EDI action plan.

We are committed to inclusive recruitment practices, and we take positive action by putting in place measures to support the recruitment and promotion of underrepresented minorities. 3.11% of our employees declare on record as having a disability and we have a proactive People team that supports our managers and staff in responding to reasonable adjustments.

Place2Be has policies relating to employee welfare and support including:

- Employee Wellbeing
- III-health
- Health and Safety
- Equality, Diversity an Inclusion
- Anti-harassment and bullying
- Disclosure (whistleblowing)
- Working Together Code of Conduct

Our Equality, Diversity and Inclusion Policy has a specific section on disabilities and the support offered to disabled staff and those that become disabled during their employment.

We have active staff voice channels. We conduct regular staff surveys including four in year mini pulse surveys and as well as an EDI temperature check. Based on the feedback, we have focused on four areas: improving internal communication, addressing workload, improving wellbeing and enhancing leadership. Our last pulse survey showed significant improvement in all areas.

We introduced a range of connecting and discussion forums including a quarterly town hall meeting attended by all staff, virtual "coffee meetings" with the Executive director team as well as a leadership forum. During the pandemic, we maximised the use of Zoom, using this to attain high engagement levels.

We continue to prioritise the well-being of our staff team, by providing a 24-hour seven day a week confidential counselling service. In addition, we run a reciprocal mentoring programme which has been well received by staff and we provide channels for accessing mentoring and buddying across all teams.

We encourage our staff to get involved in projects through working groups. We have established a digital champion working group which serves a channel for staff to contribute as well as influence our communication strategy.

# **Section 6: Statement of Trustees' Responsibilities**

The Trustees as Directors are responsible for preparing the financial statements in accordance with applicable law and United Kingdom Generally Accepted Accounting Practice.

Company law requires the Trustees to prepare financial statements for each financial year which give a true and fair view of the state of affairs of the company and of the result of the company for that period. In preparing those financial statements, the Trustees are required to:

- select suitable accounting policies and then apply them consistently;
- make judgements and estimates that are reasonable and prudent; and
- prepare the financial statements on the going concern basis unless it is inappropriate to presume that the company will continue in business.

The Trustees are responsible for keeping proper accounting records which disclose with reasonable accuracy at any time the financial position of the company and to enable them to ensure that the financial statements comply with the Companies Act 2006. The Trustees are also responsible for safeguarding the assets of the company and hence for taking reasonable steps for the prevention and detection of fraud and other irregularities.

# Section 7: Statement of disclosure to auditors

Crowe U.K. LLP has indicated its willingness to be reappointed as statutory auditor.

So far as the Trustees are aware, there is no relevant audit information of which the company's auditors are unaware, and the Trustees have taken all the steps that they ought to have taken, in order to make themselves aware of any relevant audit information and to establish that the company's auditors are aware of that information.

This Annual Report, prepared under the Charities Act 2011 and the Companies Act 2006, was approved by the Trustees of Place2Be on 30 September 2020, including in their capacity as company directors approving the Directors' and Strategic Reports contained therein, and is signed as authorised on its behalf by:

Simon Mackeyse Shith

Simon Mackenzie Smith Chair of Trustees 7 October 2021

## INDEPENDENT AUDITOR'S REPORT TO THE MEMBERS OF PLACE2BE

## Opinion

We have audited the financial statements of Place2Be for the year ended 31 March 2021 which comprise the Consolidated Statement of Financial Activities, the Consolidated and Charity Balance Sheets, the Consolidated Cash Flow Statement and notes to the Financial Statements, including a summary of significant accounting policies. The financial reporting framework that has been applied in their preparation is applicable law and United Kingdom Accounting Standards, including Financial Reporting Standard 102 The Financial Reporting Standard applicable in the UK and Republic of Ireland (United Kingdom Generally Accepted Accounting Practice).

In our opinion the financial statements:

- give a true and fair view of the state of the group's and the charitable company's affairs as at 31 March 2021 and of the group's income and expenditure, for the year then ended;
- have been properly prepared in accordance with United Kingdom Generally Accepted Accounting Practice; and
- have been prepared in accordance with the requirements of the Companies Act 2006, the Charities and Trustee Investment (Scotland) Act 2005 and regulations 6 and 8 of the Charities Accounts (Scotland) Regulations 2006.

## **Basis for opinion**

We conducted our audit in accordance with International Standards on Auditing (UK) (ISAs (UK)) and applicable law. Our responsibilities under those standards are further described in the Auditor's responsibilities for the audit of the financial statements section of our report. We are independent of the group in accordance with the ethical requirements that are relevant to our audit of the financial statements in the UK, including the FRC's Ethical Standard, and we have fulfilled our other ethical responsibilities in accordance with these requirements. We believe that the audit evidence we have obtained is sufficient and appropriate to provide a basis for our opinion.

## Conclusions relating to going concern

In auditing the financial statements, we have concluded that the Trustee's use of the going concern basis of accounting in the preparation of the financial statements is appropriate.

Based on the work we have performed, we have not identified any material uncertainties relating to events or conditions that, individually or collectively, may cast significant doubt on the charitable company's or the group's ability to continue as a going concern for a period of at least twelve months from when the financial statements are authorised for issue.

Our responsibilities and the responsibilities of the Trustees with respect to going concern are described in the relevant sections of this report.

## INDEPENDENT AUDITOR'S REPORT TO THE MEMBERS OF PLACE2BE (CONTINUED)

## **Other information**

The Trustees are responsible for the other information contained within the annual report. The other information comprises the information included in the annual report, other than the financial statements and our auditor's report thereon. Our opinion on the financial statements does not cover the other information and, except to the extent otherwise explicitly stated in our report, we do not express any form of assurance conclusion thereon.

Our responsibility is to read the other information and, in doing so, consider whether the other information is materially inconsistent with the financial statements or our knowledge obtained in the audit or otherwise appears to be materially misstated. If we identify such material inconsistencies or apparent material misstatements, we are required to determine whether this gives rise to a material misstatement in the financial statements themselves. If, based on the work we have performed, we conclude that there is a material misstatement of this other information, we are required to report that fact.

We have nothing to report in this regard.

## Opinion on other matters prescribed by the Companies Act 2006

In our opinion, based on the work undertaken in the course of the audit:

- the information given in the Trustees' report, which includes the directors' report and the strategic report prepared for the purposes of company law, for the financial year for which the financial statements are prepared is consistent with the financial statements; and
- the strategic report and the directors' report included within the Trustees' report have been prepared in accordance with applicable legal requirements.

## Matters on which we are required to report by exception

In light of the knowledge and understanding of the group and charitable company and their environment obtained in the course of the audit, we have not identified material misstatements in the strategic report or the directors' report included within the Trustees' report.

We have nothing to report in respect of the following matters in relation to which the Companies Act 2006 and the Charities Accounts (Scotland) Regulations 2006 requires us to report to you if, in our opinion:

- adequate and proper accounting records have not been kept; or
- the financial statements are not in agreement with the accounting records and returns; or
- certain disclosures of Trustees' remuneration specified by law are not made; or
- we have not received all the information and explanations we require for our audit.

## INDEPENDENT AUDITOR'S REPORT TO THE MEMBERS OF PLACE2BE (CONTINUED)

#### **Responsibilities of Trustees**

As explained more fully in the Trustees' responsibilities statement, the Trustees (who are also the directors of the charitable company for the purposes of company law) are responsible for the preparation of the financial statements and for being satisfied that they give a true and fair view, and for such internal control as the Trustees determine is necessary to enable the preparation of financial statements that are free from material misstatement, whether due to fraud or error.

In preparing the financial statements, the Trustees are responsible for assessing the group's and the parent charitable company's ability to continue as a going concern, disclosing, as applicable, matters related to going concern and using the going concern basis of accounting unless the Trustees either intend to liquidate the group or the parent charitable company or to cease operations, or have no realistic alternative but to do so.

## Auditor's responsibilities for the audit of the financial statements

We have been appointed as auditor under section 44(1)(c) of the Charities and Trustee Investment (Scotland) Act 2005 and under the Companies Act 20016 and report in accordance with the Acts and relevant regulations made or having effect thereunder.

Our objectives are to obtain reasonable assurance about whether the financial statements as a whole are free from material misstatement, whether due to fraud or error, and to issue an auditor's report that includes our opinion. Reasonable assurance is a high level of assurance, but is not a guarantee that an audit conducted in accordance with ISAs (UK) will always detect a material misstatement when it exists. Misstatements can arise from fraud or error and are considered material if, individually or in the aggregate, they could reasonably be expected to influence the economic decisions of users taken on the basis of these financial statements.

Details of the extent to which the audit was considered capable of detecting irregularities, including fraud and noncompliance with laws and regulations are set out below.

A further description of our responsibilities for the audit of the financial statements is located on the Financial Reporting Council's website at: www.frc.org.uk/auditorsresponsibilities. This description forms part of our auditor's report.

## Extent to which the audit was considered capable of detecting irregularities, including fraud

Irregularities, including fraud, are instances of non-compliance with laws and regulations. We identified and assessed the risks of material misstatement of the financial statements from irregularities, whether due to fraud or error, and discussed these between our audit team members. We then designed and performed audit procedures responsive to those risks, including obtaining audit evidence sufficient and appropriate to provide a basis for our opinion.

We obtained an understanding of the legal and regulatory frameworks within which the charitable company and group operates, focusing on those laws and regulations that have a direct effect on the determination of material amounts and disclosures in the financial statements. The laws and regulations we considered in this context were the Companies Act

2006, the Charities Act 2011 and The Charities and Trustee Investment (Scotland) Act 2005, together with the Charities SORP (FRS 102). We assessed the required compliance with these laws and regulations as part of our audit procedures on the related financial statement items.

In addition, we considered provisions of other laws and regulations that do not have a direct effect on the financial statements but compliance with which might be fundamental to the charitable company's and the group's ability to operate or to avoid a material penalty. We also considered the opportunities and incentives that may exist within the charitable company and the group for fraud. The laws and regulations we considered in this context for the UK operations included General Data Protection Regulation (GDPR), employment legislation, Health and Safety legislation and Child Protection legislation.

Auditing standards limit the required audit procedures to identify non-compliance with these laws and regulations to enquiry of the Trustees and other management and inspection of regulatory and legal correspondence, if any.

We identified the greatest risk of material impact on the financial statements from irregularities, including fraud, to be within the timing of recognition of income and the override of controls by management. Our audit procedures to respond to these risks included enquiries of management, and the Audit Committee about their own identification and assessment of the risks of irregularities, agreeing income to contracts or other supporting evidence on a sample basis, testing on the posting of journals, reviewing accounting estimates for biases, reviewing regulatory correspondence with the Charity Commission, and reading minutes of meetings of those charged with governance.

Owing to the inherent limitations of an audit, there is an unavoidable risk that we may not have detected some material misstatements in the financial statements, even though we have properly planned and performed our audit in accordance with auditing standards. For example, the further removed non-compliance with laws and regulations (irregularities) is from the events and transactions reflected in the financial statements, the less likely the inherently limited procedures required by auditing standards would identify it. In addition, as with any audit, there remained a higher risk of non-detection of irregularities, as these may involve collusion, forgery, intentional omissions, misrepresentations, or the override of internal controls. We are not responsible for preventing non-compliance and cannot be expected to detect non-compliance with all laws and regulations.

## Use of our report

This report is made solely to the charitable company's members, as a body, in accordance with Chapter 3 of Part 16 of the Companies Act 2006. Our audit work has been undertaken so that we might state to the charitable company's members those matters we are required to state to them in an auditor's report and for no other purpose. To the fullest extent permitted by law, we do not accept or assume responsibility to anyone other than the charitable company and the charitable company's members as a body, for our audit work, for this report, or for the opinions we have formed.



## Julia Poulter Senior Statutory Auditor

For and on behalf of Crowe U.K. LLP Statutory Auditor Date: 15th October 2021

Unrestricted funds 2021         Restricted funds 2021         Total funds 2021         Total funds 2021           Income from:         Note         £000         £000         £000         £000           Donations and legacies         4         7,223         1,952         9,175         12,953           Charitable activities         5         8,406         1,720         10,126         10,213           Investments         6         4         -         4         18           Total income         15,633         3,672         19,305         23,184           Expenditure on:         8         7         3,852         18,089         17,403           Total expenditure         15,113         3,852         18,089         17,403           Total expenditure         15,113         3,852         18,065         18,375           Net movement in funds before other recognised gains/(losses): Gains/ (losses) on revaluation of fixed assets         110         -         110         (279)           Net movement in funds         630         (180)         450         4,530         4,530           of Reconciliation funds:         14,176         1,127         15,303         10,773           Net movement in funds         630						
Note         £000         £000         £000         £000           Income from:         Donations and legacies         4         7,223         1,952         9,175         12,953           Charitable activities         5         8,406         1,720         10,126         10,213           Investments         6         4         -         4         18           Total income         15,633         3,672         19,305         23,184           Expenditure on:         -         -         876         972           Charitable activities         14,237         3,852         18,089         17,403           Total expenditure on:         -         15,113         3,852         18,089         17,403           Charitable activities         14,237         3,852         18,089         17,403           Total expenditure         15,113         3,852         18,095         18,375           Net movement in funds before other         520         (180)         340         4,809           Other recognised gains/(losses): Gains/         110         .         110         (279)           Net movement in funds         630         (180)         450         4,530           of Reconci			funds	funds	funds	funds
Income from:         Donations and legacies       4       7,223       1,952       9,175       12,953         Charitable activities       5       8,406       1,720       10,126       10,213         Investments       6       4       -       4       18         Total income       15,633       3,672       19,305       23,184         Expenditure on:       115,633       3,672       19,305       23,184         Raising funds       876       -       876       972         Charitable activities       114,237       3,852       18,089       17,403         Total expenditure       15,113       3,852       18,965       18,375         Net movement in funds before other recognised gains/(losses): Gains/ (losses)       110       -       110       (279)         Net movement in funds       630       (180)       450       4,530       4,530         of Reconciliation funds:       101       -       110       (279)         Net movement in funds       630       (180)       450       4,530         of Reconciliation funds:       10,127       15,303       10,773         Net movement in funds       630       (180)       450       4,53		Note				
Charitable activities       5       8,406       1,720       10,126       10,213         Investments       6       4       -       4       18         Total income       15,633       3,672       19,305       23,184         Expenditure on:       15,633       3,672       19,305       23,184         Raising funds       876       876       972         Charitable activities       14,237       3,852       18,089       17,403         Total expenditure       15,113       3,852       18,965       18,375         Net movement in funds before other recognised gains/(losses): Gains/ (losses)       100       -       110       (279)         Net movement in funds       630       (180)       450       4,530         of Reconciliation funds:       110       -       110       (279)         Net movement in funds       630       (180)       450       4,530         of Reconciliation funds:       14,176       1,127       15,303       10,773         Net movement in funds       630       (180)       450       4,530         of Reconciliation funds:       11,127       15,303       10,773         Net movement in funds       630       (180) <th>Income from:</th> <th>Note</th> <th>1000</th> <th>1000</th> <th>1000</th> <th>1000</th>	Income from:	Note	1000	1000	1000	1000
Investments       6       4       -       4       18         Total income       15,633       3,672       19,305       23,184         Expenditure on:       15,633       3,672       19,305       23,184         Raising funds       876       -       876       972         Charitable activities       14,237       3,852       18,089       17,403         Total expenditure       15,113       3,852       18,965       18,375         Net movement in funds before other recognised gains/(losses)       520       (180)       340       4,809         Other recognised gains/(losses): Gains/ (losses) on revaluation of fixed assets       110       -       110       (279)         Net movement in funds       630       (180)       450       4,530         of Reconciliation funds:       14,176       1,127       15,303       10,773         Net movement in funds       630       (180)       450       4,530         Intervent in funds       630       (180)       450       4,530         Intervent in funds       14,176       1,127       15,303       10,773         Net movement in funds       630       (180)       450       4,530	Donations and legacies	4	7,223	1,952	9,175	12,953
Total income       15,633       3,672       19,305       23,184         Expenditure on:       876       -       876       972         Charitable activities       14,237       3,852       18,089       17,403         Total expenditure       15,113       3,852       18,965       18,375         Net movement in funds before other recognised gains/(losses)       520       (180)       340       4,809         Other recognised gains/(losses): Gains/ (losses): Gains/       110       -       110       (279)         Net movement in funds       630       (180)       450       4,530         Other recognised gains/(losses): Gains/       110       -       110       (279)         Net movement in funds       630       (180)       450       4,530         Of Reconciliation funds:       -       11,127       15,303       10,773         Net movement in funds       630       (180)       450       4,530         Of Reconciliation funds:       -       11,127       15,303       10,773         Net movement in funds       630       (180)       450       4,530	Charitable activities	5	8,406	1,720	10,126	10,213
Expenditure on:       10,000       5,012       10,000       10,000         Raising funds       876       -       876       972         Charitable activities       14,237       3,852       18,089       17,403         Total expenditure       15,113       3,852       18,965       18,375         Net movement in funds before other recognised gains/(losses)       520       (180)       340       4,809         Other recognised gains/(losses): Gains/ (losses) on revaluation of fixed assets       110       -       110       (279)         Net movement in funds       630       (180)       450       4,530         of Reconciliation funds:       14,176       1,127       15,303       10,773         Net movement in funds       630       (180)       450       4,530	Investments	6	4	-	4	18
Raising funds876-876972Charitable activities14,2373,85218,08917,403Total expenditure15,1133,85218,96518,375Net movement in funds before other recognised gains/(losses)520(180)3404,809Other recognised gains/(losses): Gains/ (losses) on revaluation of fixed assets110-110(279)Net movement in funds630(180)4504,530of Reconciliation funds: Total funds brought forward14,1761,12715,30310,773Net movement in funds630(180)4504,530110, 12,72314,2761,12715,30310,773Net movement in funds630(180)4504,530110, 12,72314,2761,12715,30310,773Net movement in funds630(180)4504,530110, 12,723110,773110,773110,773Net movement in funds630(180)4504,530	Total income		15,633	3,672	19,305	23,184
Iterating rates       14,237       3,852       18,089       17,403         Total expenditure       15,113       3,852       18,965       18,375         Net movement in funds before other recognised gains/(losses)       520       (180)       340       4,809         Other recognised gains/(losses): Gains/ (losses) on revaluation of fixed assets       110       -       110       (279)         Net movement in funds       630       (180)       450       4,530         of Reconciliation funds:       14,176       1,127       15,303       10,773         Net movement in funds       630       (180)       450       4,530         It movement in funds       14,176       1,127       15,303       10,773         Net movement in funds       630       (180)       450       4,530         It movement in funds       14,176       1,127       15,303       10,773         Net movement in funds       14,176       1,127       15,303       10,773         Net movement in funds       630       (180)       450       4,530	Expenditure on:					
Charitable activities       14,237       3,852       18,089       17,403         Total expenditure       15,113       3,852       18,965       18,375         Net movement in funds before other recognised gains/(losses)       520       (180)       340       4,809         Other recognised gains/(losses): Gains/ (losses) on revaluation of fixed assets       110       -       110       (279)         Net movement in funds       630       (180)       450       4,530         of Reconciliation funds:       -       14,176       1,127       15,303       10,773         Net movement in funds       630       (180)       450       4,530         of Reconciliation funds:       -       11,127       15,303       10,773         Net movement in funds       630       (180)       450       4,530         -       -       -       -       15,303       10,773         Net movement in funds       -       -       -       -       -         -       -       -       -       -       -       -         -       -       -       -       -       -       -       -       -       -       -       -       -       -       -	Raising funds		876	-	876	972
Net movement in funds before other recognised gains/(losses)520(180)3404,809Other recognised gains/(losses): Gains/ (losses) on revaluation of fixed assets110-110(279)Net movement in funds630(180)4504,530of Reconciliation funds: Total funds brought forward14,1761,12715,30310,773Net movement in funds630(180)4504,530	-		14,237	3,852	18,089	17,403
recognised gains/(losses)IIIIIIIIIOther recognised gains/(losses): Gains/ (losses) on revaluation of fixed assets110-110(279)Net movement in funds630(180)4504,530of Reconciliation funds: Total funds brought forward14,1761,12715,30310,773Net movement in funds630(180)4504,530	Total expenditure		15,113	3,852	18,965	18,375
(losses) on revaluation of fixed assets       110       -       110       (279)         Net movement in funds       630       (180)       450       4,530         of Reconciliation funds:       -       14,176       1,127       15,303       10,773         Net movement in funds       630       (180)       450       4,530         Image: Total funds brought forward       14,176       1,127       15,303       10,773         Net movement in funds       630       (180)       450       4,530			520	(180)	340	4,809
of Reconciliation funds:         Total funds brought forward         14,176       1,127         15,303       10,773         Net movement in funds       630       (180)       450       4,530			110	-	110	(279)
Total funds brought forward       14,176       1,127       15,303       10,773         Net movement in funds       630       (180)       450       4,530	Net movement in funds		630	(180)	450	4,530
Net movement in funds         630         (180)         450         4,530	of Reconciliation funds:					
Net movement in funds         630         (180)         450         4,530	Total funds brought forward		14,176	1,127	15,303	10,773
Total funds carried forward         14,806         947         15,753         15,303	Net movement in funds		-	-	-	
	Total funds carried forward		14,806	947	15,753	15,303

## CONSOLIDATED STATEMENT OF FINANCIAL ACTIVITIES (INCORPORATING INCOME AND EXPENDITURE ACCOUNT) FOR THE YEAR ENDED 31 MARCH 2021

The Consolidated Statement of Financial Activities includes all gains and losses recognised in the year. The notes on pages 29 to 50 form part of these financial statements.

	Note		2021 £000		2020 £000
Fixed assets	Note		2000		2000
Tangible assets	11		2,691		2,635
Investments	13		1		1
Investment property	12		4,560		4,450
		_	7,252		7,086
Current assets					
Debtors	14	5,126		8,184	
Cash at bank and in hand		5,801		2,908	
	_	10,927		11,092	
Creditors: amounts falling due within one year	15	(1,820)		(2,229)	
Net current assets	_		9,107		8,863
Total assets less current liabilities		_	16,359	_	15,949
Creditors: amounts falling due after more than one year	16		(606)		(646)
Total net assets		=	15,753	_	15,303
Charity funds					
Restricted funds	17		947		1,127
Unrestricted funds	17		14,806		14,176
Total funds		—	15,753		15,303

CONSOLIDATED BALANCE SHEET AS AT 31 MARCH 2021

The Trustees acknowledge their responsibilities for complying with the requirements of the Act with respect to accounting records and preparation of financial statements.

The financial statements were approved and authorised for issue by the Trustees and signed on their behalf by:

fina Mackeyse Thits

Simon Mackenzie Smith Chair Date: 7 October 2021

theinge Reache

Catherine Roche Chief Executive

The notes on pages 29 to 50 form part of these financial statements.

	Note		2021 £000		2020 £000
Fixed assets					
Tangible assets	11		2,691		2,634
Investments	13		2		2
Investment property	12		4,560		4,450
		-	7,253		7,086
Current assets					
Debtors	14	5,125		8,184	
Cash at bank and in hand		5,768		2,910	
	_	10,893		11,094	
Creditors: amounts falling due within one year	15	(1,812)		(2,230)	
Net current assets	_		9,081		8,864
Total assets less current liabilities		_	16,334		15,950
Creditors: amounts falling due after more than one year	16		(606)		(646)
Total net assets		=	15,728	_	15,304
Charity funds					
Restricted funds	17		946		1,127
Unrestricted funds	17		14,782		14,177
Total funds		_	15,728		15,304

## CHARITY BALANCE SHEET AS AT 31 MARCH 2021

The charity's net movement in funds for the year was £425,185 (2020: £4,530,452).

The Trustees acknowledge their responsibilities for complying with the requirements of the Act with respect to accounting records and preparation of financial statements.

The financial statements were approved and authorised for issue by the Trustees and signed on their behalf by:

Simon Mackeys frith .....

Cathering Roche

Simon Mackenzie Smith Chair Date: 7 October 2021 The notes on pages 29 to 50 form part of these financial statements.

Catherine Roche Chief Executive

	2021 £000	2020 £000
Cash flows from operating activities		
Net cash used in operating activities	3,649	1,351
Cash flows from investing activities		
Purchase of tangible fixed assets	(716)	(912)
Net cash used in investing activities	(716)	(912)
Cash flows from financing activities		
Repayments of borrowing	(40)	(92)
Net cash used in financing activities	(40)	(92)
Change in cash and cash equivalents in the year	2,893	347
Cash and cash equivalents at the beginning of the year	2,908	2,561
Cash and cash equivalents at the end of the year	5,801	2,908

## CONSOLIDATED STATEMENT OF CASH FLOWS FOR THE YEAR ENDED 31 MARCH 2021

The notes on pages 29 to 50 form part of these financial statements

## NOTES TO THE FINANCIAL STATEMENTS FOR THE YEAR ENDED 31 MARCH 2021

## 1. General information

Place2Be is a private, limited by guarantee, company (registered number 02876150), which is incorporated in England and domiciled in the UK. The address of the registered office is 175 St. John Street, Clerkenwell, London, EC1V 4LW.

#### 2. Accounting policies

#### 2.1 Basis of preparation of financial statements

The financial statements have been prepared in accordance with the Financial Reporting Standard applicable in the UK and Republic of Ireland (FRS 102), Accounting and Reporting by Charities: Statement of Recommended Practice applicable to charities preparing their accounts in accordance with the Financial Reporting Standard applicable in the UK and Republic of Ireland (FRS 102) (effective 1 January 2015) (Charities SORP (FRS 102)) and the Companies Act 2006.

Place2Be meets the definition of a public benefit entity under FRS 102. Assets and liabilities are initially recognised at historical cost or transaction value unless otherwise stated in the relevant accounting policy.

The consolidated statement of financial activities (SOFA) and consolidated balance sheet consolidate the financial statements of the charity and its subsidiary undertakings. The results of the subsidiary are consolidated on a line by line basis.

The Trustees have reviewed the circumstances of Place2Be and of the group and consider that adequate resources are available to fund the activities of the group for the foreseeable future. Twelve-month rolling cashflow projections are included in management's regular financial reports to Trustees, and income and expenditure is monitored against budget.

The Trustees have given due consideration to the potential impacts of Coronavirus on the charity's ability to operate and to its financial sustainability. The Government's work from home guidelines issued in March 2020 necessitated a change in working patterns for all of our staff and in response to this the charity ensured that all staff could work remotely and adjusted its service delivery model to provide remote support where children and young people were based at home. Revised financial forecasts were prepared taking into account the potential implications of an extended period of lockdown on the charity's main income streams and modelling a number of different scenarios. These forecasts have been updated regularly and the Trustees are satisfied that there is sufficient resilience in the forecasts to demonstrate financial sustainability for the foreseeable future.

The Trustees are of the opinion that the charity and the group are a going concern and the accounts have been prepared on this basis.

#### 2.2 Basis of consolidation

These financial statements consolidate the results of the charity and its wholly owned subsidiary, on a line by line basis. All intragroup transactions, balances, income and expenses are eliminated in full on consolidation.

The charity has taken advantage of the exemption allowed under section 408 of the Companies Act 2006 and has not presented its own statement of financial activities in these financial statements.

## NOTES TO THE FINANCIAL STATEMENTS FOR THE YEAR ENDED 31 MARCH 2021

#### 2. Accounting policies (continued)

#### 2.3 Income

#### Voluntary Income

Income received by way of donations is accounted for when the conditions for its receipt have been met, there is reasonable probability of receipt and the amount receivable can be reliably estimated.

#### Donated goods, facilities and services

Gifts in Kind and donated services are included at the value to Place2Be where this can be quantified. Where this is possible, this is based on estimated open market value. The value of services provided by volunteers is not included in these accounts. Further analysis is included in note 3.

#### **Grants Receivable**

Grants are recognised in the SoFA when received or when Place2Be becomes entitled to receive them. Grants that have been received will be treated as deferred income where there is a specific requirement inthe terms of the grant that the income recognition is dependent on certain activities being completed in a future accounting period.

#### Training Income

Training income is recognised when the training has been delivered. Amounts invoiced in advance are held as deferred income until the training is delivered.

#### **School Services Income**

Schools are typically invoiced in April for the year to end of March so as to be consistent with Place2Be's financial year end. However, in some instances invoicing covers the school year to end August. In these instances revenue is pro rated to recognise income attributable to the period.

#### 2.4 Resources expended

Resources expended are accounted for on an accruals basis and include irrecoverable VAT. All costs, other than those specifically related to the costs of generating funds, are regarded as being incurred in connection with charitable activities and include costs of services and support costs and depreciation. Costs of generating funds include staff costs and the direct costs of fundraising activities. Support costs have been allocated in categories consistent with the management and operations of the organisation. Costs are categorised into the following categories: Mental health services and support, Learning and development and Raising awareness and promoting understanding.

#### 2.5 Government grants

Government grants relating to tangible fixed assets are treated as deferred income and released to the consolidated statement of financial activities over the expected useful lives of the assets concerned. Other grants are credited to the consolidated statement of financial activities as the related expenditure is incurred.

## NOTES TO THE FINANCIAL STATEMENTS FOR THE YEAR ENDED 31 MARCH 2021

#### 2. Accounting policies (continued)

#### 2.6 Corporation tax and taxation

Income tax expense in years when not nil represents the tax currently payable. Any taxable profit only arises from any non-charitable trading activity undertaken. The Company's liability for current tax in years when not nil is calculated using tax rates that have been enacted or substantively enacted by the end of the reporting period.

Irrecoverable VAT is included in Resources Expended.

#### 2.7 Tangible fixed assets and

Tangible fixed assets are stated at cost less depreciation.

Refurbishment costs incurred as part of the leasehold improvements of 175 St. John Street have been capitalised and will be depreciated over the remaining length of the lease. All new equipment purchases with a capital value of more than £5,000, whether financed by the receipt of grants or paid for out of unrestricted funds, are depreciated on a straight line basis over 3 years. Smaller assets are treated as revenue expenditure in the year of purchase. Gifts in Kind comprising equipment donated to Place2Be are fully written off in the period in which the gift is received. There were no asset disposals in the year.

#### 2.8 Investments

Investments represent investment in Place2Be Trading subsidiary and funds held on short term deposit. Investment in the subsidiary is held at cost less impairment. Short term deposits are shown at market value and changes in value in the year, whether or not realized, are reported in the Statement of Financial Activities.

#### 2.9 Investment properties

Property investments are valued by external professional advisers and on the basis of market value as defined in the RICS Appraisal and Valuation Manual ("The Red Book"). Independent valuations of relevant property investments have been carried out at 31 March 2021 by Foxglove Property Consultants Ltd.

#### 2.10 Financial instruments

Place2Be has financial assets and financial liabilities of a kind that qualify as basic financial instruments. Basic financial instruments are initially recognised at transaction value and subsequently measured at amortised cost using the effective interest method. Financial assets held at amortised cost comprise cash at bank and in hand, together with trade and other debtors and accrued income. Financial liabilities held at amortised cost comprise bank loans and overdrafts, trade and other creditors and accruals.

At the balance sheet date the Group held financial assets at amortised cost of £8,204k (2020: £7,940k). Financial assets at fair value through income or expenditure of £nil (2020: £nil) and financial liabilities at amortised cost of £1,641k (2020: £1,575k).

## NOTES TO THE FINANCIAL STATEMENTS FOR THE YEAR ENDED 31 MARCH 2021

#### 2. Accounting policies (continued)

#### 2.11 Pensions

Place2Be offers a group personal pension scheme through a major pension provider. This is open to all staff that meet the government's auto-enrolment eligibility criteria. Enrolled individuals are required to make a contribution to the scheme of at least 3% of their basic monthly pay with Place2Be contributing a further 5% of basic monthly pay to the scheme for each enrolled employee.

Pension fund contributions are paid over on a monthly basis to the respective scheme provider. The company encourages staff to obtain independent financial advice before entering the scheme. The cost of employer contributions is shown in note 10.

#### 2.12 Fund accounting

Unrestricted Funds are funds which are expendable at the discretion of the Trustees in furtherance of the objectives of the charity.

Designated Funds are unrestricted funds that have been set aside by the Trustees of the Charity for specific purposes.

Restricted Funds are those which are used in accordance with specific restrictions imposed by donors or which have been raised for particular purposes.

#### 2.13 Key judgements and uncertainties

In the application of the Charity's accounting policies, which are described in note 1, Trustees are required to make judgements, estimates, assumptions about the carrying values of assets and liabilities that are not readily apparent from other sources. The estimates and underlying assumptions are based on historical experience and other factors that are considered to be relevant. Actual results may differ from these estimates.

The estimates and underlying assumptions are reviewed on an on-going basis. Revisions to accounting estimates are recognised in the period in which the estimate is revised if the revision affects only that period, or in the period of the revision and future periods if the revision affects the current and future periods.

In the view of the Trustees, no assumptions concerning the future or estimation uncertainty affecting assets and liabilities at the balance sheet date are likely to result in a material adjustment to their carrying amounts in the next financial year.

## 3. Services and facilities donated free of cost

The Charity gratefully acknowledges receipt of voluntary services provided by clinicians on placement and a wide range of advisers and other voluntary supporters.

Included in income is intangible income of £381k for the year (2020: £378k), representing gifts in kind, primarily in respect of legal and professional services estimated by the providers at £223k (2020: £378k). This income and corresponding expenditure is included in the accounts under appropriate headings and contained within the analysis reported in notes 4-9.

## NOTES TO THE FINANCIAL STATEMENTS FOR THE YEAR ENDED 31 MARCH 2021

## 4. Income from donations and legacies

	Unrestricted funds 2021 £000	Restricted funds 2021 £000	Total funds 2021 £000	Total funds 2020 £000
Companies and corporate trusts	2,637	471	3,108	3,228
Other trusts and charities	2,426	504	2,930	7,378
Corporate gifts in kind	381	-	381	378
Government grants	73	557	630	-
Private donations and events	1,706	420	2,126	1,969
	7,223	1,952	9,175	12,953

## 5. Activities in Furtherance of Charity

	Unrestricted funds 2021 £000	Restricted funds 2021 £000	Total funds 2021 £000	Total funds 2020 £000
Schools	7,954	-	7,954	7,638
Government and Clinical Commissioning Groups	-	1,720	1,720	1,572
Training	452	-	452	1,003
	8,406	1,720	10,126	10,213

## 6. Investment income

	Unrestricted	Total	Total
	funds	funds	funds
	2021	2021	2020
	£000	£000	£000
Investment income		4	18

# NOTES TO THE FINANCIAL STATEMENTS FOR THE YEAR ENDED 31 MARCH 2021

# 7. Cost of generating funds

	Unrestricted funds 2021 £000	Total funds 2021 £000	Total funds 2020 £000
Staffing costs	774	774	661
Advisors and consultants	20	20	63
Event costs	12	12	147
Other	70	70	101
Total 2021	876	876	972

#### 8. Charitable activities

	Mental health services & support 2021 £000	Learning & development 2021 £000	Raising awareness & promoting understanding 2021 £000	Total funds 2021 £000	Total funds 2020 £000
Direct costs	11,396	1,560	454	13,410	13,629
Central costs	3,977	544	158	4,679	3,774
Total 2021	15,373	2,104	612	18,089	17,403
Total 2020	14,577	2,162	664	17,403	

#### 9. Auditor's remuneration

	2021 £000	2020 £000
Fees payable to the charity's auditor in respect of:		
Auditor's remuneration - audit	25	20
Auditor's remuneration - other	10	21

# NOTES TO THE FINANCIAL STATEMENTS FOR THE YEAR ENDED 31 MARCH 2021

#### 10. Staff costs

	Group 2021 £000	Group 2020 £000
Wages and salaries	12,698	12,233
Social security costs	1,124	1,059
Contribution to defined contribution pension schemes	605	575
-	14,427	13,867

Included in the above are redundancy and termination costs in the year to 31 March 2021 of £151k relating to 40 members of staff (2020: £109k and 25 members of staff). £54k of costs were paid after the year end.

The average number of persons employed by the charity during the year was as follows:

	Group 2021 No.	Group 2020 No.
Operations, Training and Research	455	458
Fundraising	17	15
Support (including HR, Finance and IT)	48	43
	520	516

The average headcount expressed as full-time equivalents was:

	Group 2021 No.	Group 2020 No.
Operations, Training and Research	307	308
Fundraising	16	14
Support (including HR, Finance and IT)	43	40
	366	362

### NOTES TO THE FINANCIAL STATEMENTS FOR THE YEAR ENDED 31 MARCH 2021

#### 10. Staff costs (continued)

The number of employees whose employee benefits (excluding employer pension costs) exceeded £60,000 was:

	Group 2021 No.	Group 2020 No.
In the band £60,001 - £70,000	4	6
In the band £70,001 - £80,000	4	1
In the band £80,001 - £90,000	1	1
In the band £90,001 - £100,000	1	1
In the band £100,001 - £110,000	1	1

Pension costs associated with those staff in the higher income bands totalled £43k (2020: £32.7k).

#### **Remuneration of Key Management Personnel**

The total value of employment benefits including salary, pension and employer's National Insurance received by Trustees and the executive team:

	2021 £000	2020 £000
Trustees	-	-
Executive team	707	635

No expenses were reimbursed to Trustees during the year (2020: 4 Trustees totalling £1,613).

In 2020, an additional £48.8k was paid to contractors acting as key management in an interim capacity.

# 11. Tangible fixed assets

**Group and Company** 

	Long leasehold Land & Buildings £000	Computers and Other assets £000	Total £000
Cost or valuation			
At 1 April 2020	2,662	800	3,462
Additions	18	698	716
At 31 March 2021	2,680	1,498	4,178
Depreciation			
At 1 April 2020	497	330	827
Charge for the year	288	372	660
At 31 March 2021	785	702	1,487
Net book value			
At 31 March 2021	1,895	796	2,691
At 31 March 2020	2,165	470	2,635

All fixed assets are used for direct charitable purposes.

### NOTES TO THE FINANCIAL STATEMENTS FOR THE YEAR ENDED 31 MARCH 2021

### 12. Investment property

Group	Angel Gate £000
Valuation at 1 April 2020 Surplus on revaluation	4,450 110
At 31 March 2021	4,560

Charity	Angel Gate £000
Valuation at 1 April 2020 Surplus on revaluation	4,450 110
At 31 March 2021	4,560

The 2021 valuation of the Angel Gate property was made on an open market value for existing use basis by Foxglove Property Consultants Ltd.

The property was reclassified as an investment property in 2018 on the basis that the property was no longer being used for operational purposes by the charity.

### NOTES TO THE FINANCIAL STATEMENTS FOR THE YEAR ENDED 31 MARCH 2021

#### 13. Investments

Group	
<b>Cost or valuation</b> At 1 April 2020	1
At 31 March 2021	1

Charity	£000
<b>Cost or valuation</b> At 1 April 2020	2
At 31 March 2021	2

Investments for the Charity are represented by £1k in short term deposits and £1k in Place2Be Trading subsidiary. The latter is removed on consolidation to show an overall Group position of £1k.

#### 14. Debtors

	Group 2021 £000	Group 2020 £000	Company 2021 £000	Company 2020 £000
Trade debtors	609	1,333	609	1,333
Amounts owed by group undertakings	-	-	4	-
Other debtors	27	32	23	33
Prepayments and accrued income	4,490	6,819	4,489	6,819
	5,126	8,184	5,125	8,185

Included within Prepayments and accrued income is £2.1m representing prepaid rent on 175 St. John Street and accrued income of £1.7m representing the final tranche of the £5m donation from The Mohn Westlake Foundation receivable after the year end.

### 15. Creditors: Amounts falling due within one year

	Group 2021 £000	Group 2020 £000	Company 2021 £000	Company 2020 £000
Bank loans	122	122	122	122
Trade creditors	369	727	369	727
Amounts owed to group undertakings	-	-	-	1
Other taxation and social security	319	302	314	302
Other creditors	128	80	129	80
Accruals and deferred income	882	998	878	998
	1,820	2,229	1,812	2,230

# Deferred income analysis:

Deferred income in respect of school service funders and training comprises services invoiced in advance of services rendered.

	2020	Released in the year	Deferred in the year	Total funds
	£000	£000	£000	£000
School service funders	252	(252)	304	304
Training	265	(265)	162	162
Grant funders	-	-	-	-
	517	(517)	466	466

#### 16. Creditors: Amounts falling due after more than one year

Bank loans	Group	Group	Company	Company
	2021	2020	2021	2020
	£000	£000	£000	£000
	606	646	606	646
Dankidans	606	646	606	646

This assumes a repayment of £122k per annum and an interest rate of 3.1%.

The loan represents the mortgage of Angel Gate with Future Builders England Ltd at Bank of England base rate plus 3%, an effective variable rate of 3.1%. This mortgage was repaid and replaced post year end in July 2021 by a fixed rate loan agreement with Lloyds Bank PLC, repayable over 10 years at a fixed rate of 2.52%.

During the financial year a capital and interest repayment holiday of 6 months was granted by Futurebuilders England Ltd to support Place2Be cashflow whilst responding to the impact of the Covid-19 virus.

#### **Commitments relating to Angel Gate property:**

	2021 £000	2020 £000
Not later than one year	122	122
Later than one year and no later than five years	490	490
Later than five years	116	156
	728	768

# NOTES TO THE FINANCIAL STATEMENTS FOR THE YEAR ENDED 31 MARCH 2021

### 17. Statement of funds

Statement of funds - current year

	lance at 1 April 2020 £000	Income £000	Expenditure £000	Transfers in/out £000	Gains/ (Losses) £000	Balance at 31 March 2021 £000
Designated funds						
Property	5,496	-	-	(61)	110	5,545
Development and Strategic	5,178	-	(687)	-	-	4,491
Future Awards Ceremonies	59	-	-	-	-	59
	10,733		(687)	(61)	110	10,095
General	3,443	15,633	(14,426)	61		4,711
Unrestricted funds	14,176	15,633	(15,113)		110	14,806
Restricted funds						
Voluntary Income & Scho	ol					
Service	279	2,067	(2,020)	-	-	326
The Art Room	140	36	(148)	-	-	28
Grenfell	123	240	(323)	-	-	40
Banbury Project	-	53	(43)	-	-	10
Mental Health Champions	8	-	(8)	-	-	-
Beaverbrook Foundation	-	50	(15)	-	-	35
DHSC	-	550	(550)	-	-	-
Paul HamlynFoundation	-	20	(20)	-	-	-
BMR Foundation	22	-	(22)	-	-	-
Tim Robinson	-	15	-	-	-	15
Fidelity Grant	5	-	(5)	-	-	-
Scottish Government	-	189	(123)	-	-	<b>66</b> Page 42

# NOTES TO THE FINANCIAL STATEMENTS FOR THE YEAR ENDED 31 MARCH 2021

# 17. Statement of funds (continued)

### Statement of funds - current year (continued)

	Balance at 1 April 2020 £000	Income £000	Expenditure £000	Transfers in/out £000	Gains/ (Losses) £000	Balance at 31 March 2021 £000
Lord Mayor's Appeal Mobile	366	401	(466)	-	-	301
Methodology	10	-	(10)	-	-	-
White & Case Events	-	1	(1)	-	-	-
Morgan Stanley	174	-	(98)	-	-	76
Young London Appeal	-	50	-	-	-	50
	1,127	3,672	(3,852)	-	-	947
Total funds	15,303	19,305	(18,965)	-	110	15,753

# Statement of funds - prior year

					Balance at
	Balance at			Gains/	31 March
	1 April 2019	Income	Expenditure	(Losses)	2020
	£000	£000	£000	£000	£000
Designated funds					
Property	5,775	-	-	(279)	5,496
Development and Strategic	192	5,000	(14)	-	5,178
Future Awards Ceremonies	59	-	-	-	59
	6,026	5,000	(14)	(279)	10,733
General	4,016	13,637	(14,210)	-	3,443
Unrestricted funds	10,042	-	(14,224)	(279)	14,176
	, 				,

Statement of funds (continued)	Balance at 1 April 2019 £000	Income £000	Expenditure £000	Gains/ (Losses) £000	Balance at 31 March 2020 £000
Restricted funds					
Voluntary Income & School					
Service	41		(2,588)	-	279
The Art Room	132		(177)	-	140
Grenfell	210		(333)	-	123
Banbury Project	53		(103)	-	-
Mental Health Champions	15		(17)	-	8
Beaverbrook Foundation	17		(48)	-	-
Dept of Health	263		(263)	-	-
Paul Hamlyn Foundation	-		(53)	-	-
BMR Foundation	-		-	-	22
Tim Robinson	-		(27)	-	-
Fidelity Grant	-		(110)	-	5
Scottish Government	-		(15)	-	-
Lord Mayor's Appeal	-		(417)	-	366
Mobile Methodology	-		-	-	10
Morgan Stanley	-		-	-	174

# NOTES TO THE FINANCIAL STATEMENTS FOR THE YEAR ENDED 31 MARCH 2021

# 17. Statement of funds (continued)

	731	4,547	(4,151)	-	1,127
Total funds	10,773	4,547	(18,375)	(279)	15,303

#### NOTES TO THE FINANCIAL STATEMENTS FOR THE YEAR ENDED 31 MARCH 2021

#### The Charity's funds fall into three groups

i) Restricted funds. These are funds, including grants, given for a specific purpose by the provider.

School Service Funders. This represents grants to support our work in specific schools or geographical areas.

**The Art Room**. Represents the funds transferred from The Art Room (Oxford) and further income received in the year which is specifically for activities in The Art Room programme.

**Voluntary Income**. This represents funds donated by charitable trusts to support our work in specific schools or geographic areas.

**Grenfell.** Funding to support children affected by the Grenfell Tower fire.

Banbury Project. This represents funds to support the role of Mental Health Manager in Banbury.

**Mental Health Champions Programme.** Grant in support of the Mental Health Champions Programme to enhance Newly Qualified Teachers' ability to support children's emotional wellbeing and improve the effectiveness of their teaching.

**Beaverbrook Foundation.** This represents funds to help boost capacity to fundraise from schools and to reach wider audiences.

**Department of Health and Social Care.** Represents funding to support children and young people's mental health during and post lockdown.

Paul Hamlyn Foundation. Represents funding to support Place2Be based in the Carrick Academy, Scotland .

BMR Foundation. Represents funding to support parent counselling services.

Tim Robinson. Represents funding to support research projects.

Fidelity Grant. Represents funding to support the Mental Health Champions Programme..

Scottish Government. Represents funding to provide access to health and wellbeing support for school staff.

Lord Mayor's Appeal. Represents funding to support Place2Think sessions for London teachers and to fund digital training for Counsellors on Placement

Mobile Methodology. Represents funding to support a redeveloped delivery model of the Art Room.

White & Case Events. Represents funding to support 20 partner schools in London.

**Morgan Stanley.** Represents funding to support face to face training for school leaders, provide digital training for classroom teachers and support the building of an online 'Best-practice' hub.

Young London Appeal. Represents funding to provide support for children's mental health in the London area.

#### NOTES TO THE FINANCIAL STATEMENTS FOR THE YEAR ENDED 31 MARCH 2021

#### ii) Unrestricted Designated funds comprise:

**Development & Strategic Priorities Fund.** The fund provides for the long term and is expected to be utilised in future periods to cover the additional costs in pursuing strategic priorities. £5m was donated in March 2020, payable in three equal annual instalments, from the Mohn Westlake Foundation for investment in future capability improvements and likely to be expended over a three year period. Transfers out of the fund reflect expenditure on fixed assets such as computer software and equipment.

**Property Fund.** The fund represents the value of our properties at St John Street and Angel Gate, net of the loan secured on the property at Angel Gate. Transfers to the fund represent leasehold improvements to St John's Street net of repayments on the loan

**Future Awards Ceremonies Fund.** The fund represents funds set aside for use in future Place2Be Awards Ceremony events. The next fundraising ceremony is scheduled for 2022.

iii) Unrestricted Charitable Fund. This represents the balance of Place2Be funds.

#### 18. Analysis of net assets between funds

#### Analysis of net assets between funds - current year

Unrestricted funds 2021 £000	Restricted funds 2021 £000	Total funds 2021 £000
2,691	-	2,691
1	-	1
4,560	-	4,560
9,981	947	10,928
(1,821)	-	(1,821)
(606)	-	(606)
14,806	947	15,753
	funds 2021 £000 2,691 1 4,560 9,981 (1,821) (606)	funds       funds         2021       2021         £000       £000         2,691       -         1       -         4,560       -         9,981       947         (1,821)       -         (606)       -

### 18. Analysis of net assets between funds (continued)

Analysis of net assets between funds - prior year

	Unrestricted funds 2020 £000	Restricted funds 2020 £000	Total funds 2020 £000
Tangible fixed assets	2,635	-	2,635
Fixed asset investments	1	-	1
Investment property	4,450	-	4,450
Current assets	9,965	1,127	11,092
Creditors due within one year	(2,229)	-	(2,229)
Creditors due in more than one year	(646)	-	(646)
Total	14,176	1,127	15,303

# 19. Reconciliation of net movement in funds to net cash flow from operating activities

	Group 2021 £000	Group 2020 £000
Net income for the year (as per Statement of Financial Activities)	340	4,809
Adjustments for:		
Depreciation charges	660	429
Decrease/(increase) in debtors	3,059	(4,168)
Increase/(decrease) in creditors	(410)	281
Net cash provided by operating activities	3,649	1,351

### 20. Analysis of cash and cash equivalents

	Group 2021	Group 2020
	£000	£000
Cash in hand	5,801	2,908

# NOTES TO THE FINANCIAL STATEMENTS FOR THE YEAR ENDED 31 MARCH 2021

#### 21. Analysis of changes in net debt

	At 1 April 2020 £000	Cash flows £000	At 31 March 2021 £000
Cash at bank and in hand	2,910	2,891	5,801
Debt due within 1 year	(122)	-	(122)
Debt due after 1 year	(646)	40	(606)
	2,142	2,931	5,073

### 22. Capital commitments

	Group 2021 £000	Group 2020 £000	Company 2021 £000	Company 2020 £000
Contracted for but not provided in these financial statements				
Acquisition of tangible fixed assets	-	79	-	79

#### 23. Obligations under operating leases

The charity entered into a 10 year lease agreement on 25 August 2017 for the rental of new head office premises. Principal rent amounts to £384,000 per annum and has been paid in full in advance.

The Group and the charity had no commitments under non-cancellable operating leases at 31 March 2021.

The following lease payments have been recognised as an expense in the Statement of Financial Activities:

	Group	Group	Company	Company
	2021	2020	2021	2020
	£000	£000	£000	£000
Lease payments	384	384	384	384

# NOTES TO THE FINANCIAL STATEMENTS FOR THE YEAR ENDED 31 MARCH 2021

#### 24. Related party transactions

During the year ended 31 March 2021 the charity received £713k (2020: Nil) by way of donations and gifts in kind from related parties.

#### 25. Donations from Trustees

Donations from Trustees during the year ended 31 March 2021 amounted to £2,200 from 7 Trustees (2020: £80,000 from 4 Trustees).

#### 26. Principal subsidiaries

The following was a subsidiary undertaking of the charity:

Name	Company number	Principal activity	Class of shares	Holding			
Place2Be Trading Ltd	12269387	Non-trading	Ordinary	100%			
Financial results of the subsidiaries for the year were:							
Names	Income £000	Expenditure £000	Profit for the year £000	Net assets £000			
Place2Be Trading Ltd	27	(4)	23	24			

#### 27. Post balance sheet events

Following the year end a 10 year fixed rate loan agreement for £750,000 was entered into with Lloyds Bank PLC. The loan provides a more favourable interest rate than the loan with Futurebuilders England Limited and the funds were applied to repay the balance of the loan held with Futurebuilders England Limited.

# NOTES TO THE FINANCIAL STATEMENTS FOR THE YEAR ENDED 31 MARCH 2021

# 28. Comparative Statement of Financial Activities

	Note	Unrestricted funds 2020 £000	Restricted funds 2020 £000	Total funds 2020 £000	Total funds 2019 £000
Income from:					
Donations and legacies	4	9,982	2,971	12,953	7,800
Charitable activities	5	8,637	1,576	10,213	9,503
Investments	6	18	-	18	18
Total income		18,637	4,547	23,184	17,321
Expenditure on:	•				
Raising funds		972	_	972	1,029
Charitable activities		13,252	4,151	17,403	16,304
Total expenditure		14,224	4,151	18,375	17,333
Net movement in funds before other recognised gains/(losses)		4,413	396	4,809	(12
Other recognised gains/(losses): Gains/(losses) on revaluation of fixed					
assets		(279)	-	(279)	2,229
Net movement in funds		4,134	396	4,530	2,217
Reconciliation of funds:					
Total funds brought forward		10,042	731	10,773	8,556
Net movement in funds		4,134	396	4,530	2,217
Total funds carried forward		14,176	1,127	15,303	10,773